# Session IV Practical Issues

#### Thomas J. Leeper

Government Department London School of Economics and Political Science

- 1 Practical Issues
  - Participant Recruitment
  - Attention, Satisficing, and Noncompliance
  - Use of Covariates
  - Effect Heterogeneity
- 2 Handling "Broken" Experiments
- 3 Research Ethics
- 4 Conclusion

Practical Issues

Quiz

Research Ethics

Conclusion

- 1 Practical Issues
  - Participant Recruitment
  - Attention, Satisficing, and Noncompliance
  - Use of Covariates
  - Effect Heterogeneity
- 2 Handling "Broken" Experiments
- 3 Research Ethics
- 4 Conclusion

# 1 Practical IssuesParticipant Recruitment

- Attention, Satisficing, and Noncompliance
- Use of Covariates
- Effect Heterogeneity
- 2 Handling "Broken" Experiments
- 3 Research Ethics
- 4 Conclusion

# How do we find participants?

### Volunteers

- Volunteer Science
- In-house subject pool
- Paid crowdworkers
  - Prolific Academic
  - Mechanical Turk
  - Crowdflower
  - "Representative" samples
    - Big players: YouGov, TNS, Gallup, Nielsen, GfK
    - Others: Kantar, SSI, Lucid

# **SUTO Framework**

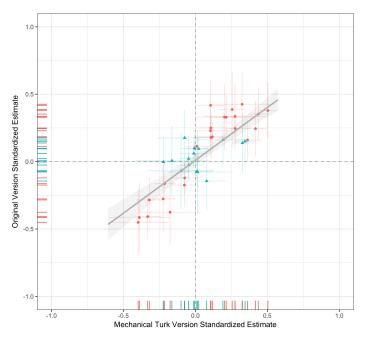
- Cronbach (1986) talks about generalizability in terms of UTO
- Shadish, Cook, and Campbell (2001) speak similarly of:
  - Settings
  - **U**nits
  - **T**reatments
  - Outcomes
- External validity depends on all of these

Population	Your Study
<ul><li>Setting</li><li>Units</li></ul>	<ul><li>Setting</li><li>Units</li></ul>
Treatments	Treatments
Outcomes	<ul> <li>Outcomes</li> </ul>

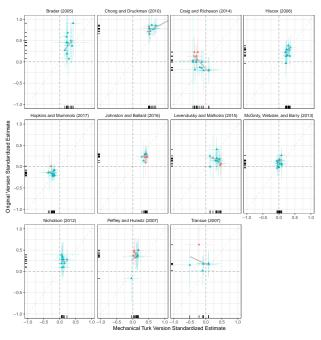
In your study, how do these correspond? how do these differ? do these differences matter?

# **Common Differences**

- Most common thing to focus on is demographic representativeness
  - Sears (1986): "students aren't real people"
  - Western, educated, industrialized, rich, democratic (WEIRD) psychology participants
- But do those characteristics actually matter?
- Shadish, Cook, and Campbell tell us to think about:
  - Surface similarities
  - Ruling out irrelevancies
  - Making discriminations
  - Interpolation/extrapolation



Original Study - Significant - Not Significant



Difference in CATES - Significant - Not Significant

Research Ethics

Conclusion

### **Questions?**

#### 1 Practical Issues Participant Recruitment

- Attention, Satisficing, and Noncompliance
- Use of Covariates
- Effect Heterogeneity
- 2 Handling "Broken" Experiments
- 3 Research Ethics
- 4 Conclusion

One final issue with unit-related sources of heterogeneity is how we handle or analyze survey-experimental data where we think participants misbehaved.

- This falls into a couple of broad categories:
  - Noncompliance
  - Inattention
  - Survey Satisficing

How should we deal with respondents that appear to not be paying attention, not "taking" the treatment, or not responding to outcome measures?

- Keep them
- 2 Throw them away

### Best Practice: Pre-Analysis Protocol

- Excluding respondents based on survey behavior is one of the easiest ways to "p-hack" an experimental dataset
  - Inattention, satisficing, etc. will tend to reduce the size of the SATE
- So regardless of how you handle these respondents, these should be decisions that are made *pre-analysis*

### When are you excluding participants?

### Pre-Treatment

- Satisficing behaviors
- Inattention
- Covariate-based selection
- Pretreated

### Post-Treatment

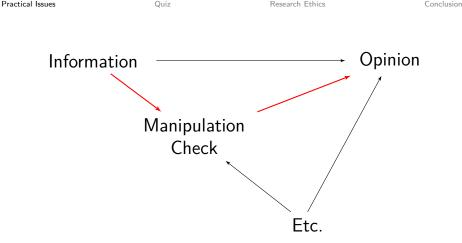
- Speeding on treatment
- "Failing" a manipulation check
- Drop-off

# **Pre-Treatment Exclusion**

- This is totally fine from a causal inference perspective
- Advantages:
  - Focused on engaged respondents
    - Likely increase impact of treatment
- Disadvantages:
  - Changing definition of sample (and thus population)

### **Post-Treatment Exclusion**


# This is much more problematic because it involves controlling for a *post-treatment* variable



Risk that estimate of  $\beta_1$  is diminished because effect is being carried through the manipulation check. Introduction of "collider bias" wherein values of the manipulation check are affected by other factors.

# **Post-Treatment Exclusion**

- Any post-treatment exclusion is problematic and should be avoided
- Can estimate a LATE
  - Interpretation: Effect of manipulation check among those whose value of the check can be changed by the treatment manipulation
- Non-response or attrition is the same as researcher-imposed exclusion
  - Not problematic if MCAR
  - Nothing really to be done if caused by treatment



Risk that estimate of  $\beta_1$  is diminished because effect is being carried through the manipulation check. Introduction of "collider bias" wherein values of the manipulation check are affected by other factors.

# **Post-Treatment Exclusion**

- Any post-treatment exclusion is problematic and should be avoided
- Can estimate a LATE
  - Interpretation: Effect of manipulation check among those whose value of the check can be changed by the treatment manipulation
- Non-response or attrition is the same as researcher-imposed exclusion
  - Not problematic if MCAR
  - Nothing really to be done if caused by treatment

Research Ethics

Conclusion

### **Questions?**

# **Apparent Satisficing**

### Some common measures:

- "Straightlining"
- Non-differentiation
- Acquiescence
- Nonresponse
- DK responding
- Speeding
- Difficult to detect and distinguish from "real" responses

# Metadata/Paradata

### Timing

- Some survey tools will allow you to time page
- Make a prior rules about dropping participants for speeding
- Mousetracking or eyetracking
  - Mousetracking is unobtrusive
  - Eyetracking requires participants opt-in
- Record focus/blur browser events

### **Direct Measures**

- How closely have you been paying attention to what the questions on this survey actually mean?
- While taking this survey, did you engage in any of the following behaviors? Please check all that apply.
  - Use your mobile phone
  - Browse the internet
  - . . . .

#### Instructional Manipulation Check

Do you agree or disagree with the decision to send British forces to fight ISIL in Syria? We would like to know if you are reading the questions on this survey. If you are reading carefully, please ignore this question, do not select any answer below, and click "next" to proceed with the survey.

Strongly disagree Somewhat disagree Neither agree nor disagree Somewhat agree Strongly agree

#### Return

#### **Treatment Noncompliance**

### Definition:

"when subjects who were assigned to receive the treatment go untreated or when subjects assigned to the control group are treated"  $^{\rm 1}$ 

#### Several strategies

- "As treated" analysis
- "Intention to treat" analysis
- Estimate a LATE

<sup>&</sup>lt;sup>1</sup>Gerber & Green. 2012. Field Experiments, p.132.

#### **Analyzing Noncompliance**

- If noncompliance only occurs in one group, it is asymmetric or one-sided
- We can ignore non-compliance and analyze the "intention to treat" effect, which will underestimate our effects because some people were not treated as assigned:  $ITT = \overline{Y}_1 - \overline{Y}_0$
- We can use "instrumental variables" to estimate the "local average treatment effect" (LATE) for those that complied with treatment: LATE = <u>ITT</u> <u>%Compliant</u>

### Local Average Treatment Effect

- IV estimate is *local* to the variation in X that is due to variation in D
- This matters if effects are heterogeneous
- LATE is effect for those who comply
- Four subpopulations:
  - Compliers: X = 1 only if D = 1
  - Always-takers: X = 1 regardless of D
  - Never-takers: X = 0 regardless of D
  - Defiers: X = 1 only if D = 0
- Exclusion restriction! Monotonicity!

Research Ethics

Conclusion

### **Questions?**

#### 1 Practical Issues

- Participant Recruitment
- Attention, Satisficing, and Noncompliance
- Use of Covariates
- Effect Heterogeneity
- 2 Handling "Broken" Experiments
- 3 Research Ethics
- 4 Conclusion

### Discussion

Consider the following:

- When are we required to include covariates in the analysis of an experiment?
- When are we allowed to include covariates in the analysis of an experiment?
- When are we not allowed to include covariates in the analysis of an experiment?

Discuss with a partner for 2 minutes.

- We never have to use covariates!
- We may want to for:
  - Subgroup comparisons
  - Repeated/panel designs
  - In case of noncompliance or attrition
- Any use of covariates should be planned!

# **Block Randomization I**

#### Stratification:Sampling::Blocking:Experiments

- Basic idea: randomization occurs within strata defined before treatment assignment
- CATE is estimate for each stratum; aggregated to SATE
- Why?
  - Eliminate chance imbalances
  - Optimized for estimating CATEs
  - More precise SATE estimate

Exp.	Control			Treatment				
1	М	М	Μ	Μ	F	F	F	F
2	Μ	Μ	Μ	F	Μ	F	F	F
3	Μ	Μ	F	F	Μ	Μ	F	F
4	Μ	F	F	F	Μ	Μ	Μ	F
5	F	F	F	F	Μ	Μ	Μ	М

# population of men and women
pop <- rep(c("Male", "Female"), each = 4)</pre>

# randomly assign into treatment and control
split(sample(pop, 8, FALSE), c(rep(0,4), rep(1,4)))

Obs.	$X_{1i}$	$X_{2i}$	$D_i$
1	Male	Old	0
2	Male	Old	1
3	Male	Young	1
4	Male	Young	0
5	Female	Old	1
6	Female	Old	0
7	Female	Young	0
8	Female	Young	1

# **Block Randomization II**

- Blocking ensures ignorability of all covariates used to construct the blocks
- Incorporates covariates explicitly into the design
- When is blocking statistically useful?
  - If those covariates affect values of potential outcomes, blocking reduces the variance of the SATE
  - Most valuable in small samples
  - Not valuable if all blocks have similar potential outcomes

# **Statistical Properties I**

Complete randomization:

$$SATE = \frac{1}{n_1} \sum Y_{1i} - \frac{1}{n_0} \sum Y_{0i}$$

Block randomization:

$$SATE_{blocked} = \sum_{1}^{J} \left( \frac{n_j}{n} \right) \left( \widehat{CATE}_j \right)$$

Obs.	$X_{1i}$	$X_{2i}$	$D_i$	$Y_i$	CATE
1	Male	Old	0	5	5
2	Male	Old	1	10	J
3	Male	Young	1	4	2
4	Male	Young	0	1	5
5	Female	Old	1	6	1
6	Female	Old	0	2	4
7	Female	Young	0	6	2
8	Female	Young	1	9	3

# **SATE Estimation**

$$SATE = \left(\frac{2}{8} * 5\right) + \left(\frac{2}{8} * 3\right) + \left(\frac{2}{8} * 4\right) + \left(\frac{2}{8} * 3\right)$$
$$= 3.75$$

The blocked and unblocked estimates are the same here because Pr(Treatment) is constant across blocks and blocks are all the same size.

# **SATE** Estimation

- We can use weighted regression to estimate this in an OLS framework
- Weights are the inverse prob. of being treated w/in block
  - Pr(Treated) by block:  $p_{ij} = Pr(D_i = 1|J = j)$

Weight (Treated): 
$$w_{ij} = \frac{1}{p_{ij}}$$
  
Weight (Control):  $w_{ij} = \frac{1}{1 - p_{ij}}$ 

# **Statistical Properties II**

Complete randomization:

$$\widehat{SE}_{SATE} = \sqrt{\frac{\widehat{Var}(Y_0)}{n_0} + \frac{\widehat{Var}(Y_1)}{n_1}}$$

Block randomization:

$$\widehat{SE}_{SATE_{blocked}} = \sqrt{\sum_{1}^{J} \left(\frac{n_{j}}{n}\right)^{2} \widehat{Var}(SATE_{j})}$$

When is the blocked design more efficient?

# **Practicalities**

- Blocked randomization only works in exactly the same situations where stratified sampling works
  - Need to observe covariates pre-treatment in order to block on them
  - Work best in a panel context
- In a single cross-sectional design that might be challenging
  - Some software can block "on the fly"

Research Ethics

Conclusion

#### **Questions?**

#### 1 Practical Issues

- Participant Recruitment
- Attention, Satisficing, and Noncompliance
- Use of Covariates
- Effect Heterogeneity
- 2 Handling "Broken" Experiments
- 3 Research Ethics
- 4 Conclusion

#### **Detecting Effect Heterogeneity**

Always block if you expect heterogeneity!

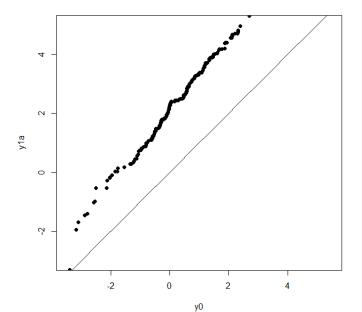
- QQ-plots: Suggestive evidence
- Regression using treatment-by-covariate interactions
- (Replication and meta-analysis)

# Suggestive Evidence

- We can never know  $Var(TE_i)!$  But...
  - Quantile-quantile plots
    - Compare the distribution of Y<sub>0</sub>'s to distribution of Y<sub>1</sub>'s
    - If homogeneity, a vertical shift in  $Y_1$ 's
    - $\blacksquare$  If heterogeneity, a slope  $\neq 1$
  - Equality of variance tests
    - If homogeneity, variance should be equal
    - If heterogeneity, variances should differ

#### **QQ** Plots

```
# y_0 data
set.seed(1)
n <- 200
y0 <- rnorm(n) + rnorm(n, 0.2)
# y_1 data (homogeneous effects)
y1a <- y0 + 2 + rnorm(n, 0.2)
# y_1 data (heterogeneous effects)
y1b <- y0 + rep(0:1, each = n/2) + rnorm(n, 0.2)
qqplot(y0, y1a, pch=19, xlim=c(-3,5), ylim=c(-3,5), asp=1)
curve((x), add = TRUE)
qqplot(y0, y1b, pch=19, xlim=c(-3,5), ylim=c(-3,5), asp=1)
curve((x), add = TRUE)</pre>
```



# **Equality of Variance tests**

```
> var.test(y0, y1a)
```

F test to compare two variances

```
data: y0 and y1a
F = 0.60121, num df = 199, denom df = 199,
   p-value = 0.0003635
alternative hypothesis:
   true ratio of variances is not equal to 1
95 percent confidence interval:
   0.4549900 0.7944289
sample estimates:
ratio of variances
        0.6012131
```

# **Equality of Variance tests**

```
> var.test(y0, y1b)
```

F test to compare two variances

```
data: y0 and y1b
F = 0.53483, num df = 199, denom df = 199,
   p-value = 1.224e-05
alternative hypothesis:
   true ratio of variances is not equal to 1
95 percent confidence interval:
   0.4047531 0.7067133
sample estimates:
ratio of variances
        0.5348312
```

Research Ethics

Conclusion

#### **Questions?**

# **Regression Estimation**

# Aside: Regression Adjustment in Experiments, Generally

- Recall the general advice that we do not need covariates in the regression to "control" for omitted variables (because there are none)
- Including covariates can reduce variance of our SATE by explaining more of the variation in Y

# Scenario

Imagine two regression models. Which is correct?

- Mean-difference estimate of SATE is "not significant"
- Regression estimate of SATE, controlling for sex, age, and education, is "significant"

This is a small-sample dynamic, so make these decisions pre-analysis!

#### **Treatment-Covariate Interactions**

- The regression paradigm allows us to estimate CATEs using interaction terms
  - X is an indicator for treatment
  - M is an indicator for possible moderator

SATE: 
$$Y = \beta_0 + \beta_1 X + e$$

CATEs:

$$Y = \beta_0 + \beta_1 X + \beta_2 M + \beta_3 X * M + e$$

Homogeneity:  $\beta_3 = 0$ Heterogeneity:  $\beta_3 \neq 0$ 

Research Ethics

Conclusion

#### **Questions?**

# Practical Issues Participant Recruitment Attention, Satisficing, and Noncompliance Use of Covariates Effect Heterogeneity

#### 2 Handling "Broken" Experiments

3 Research Ethics

#### 4 Conclusion

# Quiz time!

# Compliance

- What is compliance?
- How can we analyze experimental data when there is noncompliance?

# **Balance testing**

- What does randomization ensure about the composition of treatment groups?
- What can we do if we find a covariate imbalance between groups?
- **3** How can we avoid this problem entirely?

# **Nonresponse and Attrition**

- Do we care about outcome nonresponse in experiments?
- How can we analyze experimental data when there is outcome nonresponse or post-treatment attrition?

# Manipulation checks

- What is a manipulation check? What can we do with it?
- What do we do if some respondents "fail" a manipulation check?

# **Null effects**

- What should we do if we find our estimated  $\widehat{SATE} = 0$ ?
- What does it mean for an experiment to be *underpowered*?
- What can we do to reduce the probability of obtaining an (unwanted) "null effect"?

# Effect heterogeneity

- What should we do if, post-hoc, we find evidence of effect heterogeneity?
- What can we do pre-implementation to address possible heterogeneity?

# Representativeness

- Under what conditions is a design-based, probability sample necessary for experimental inference?
- 2 What kind of causal inferences can we draw from an experiment on a descriptively unrepresentative sample?

#### **Peer Review**

- What should we do if a peer reviewer asks us to "control" for covariates in the analysis?
- What should we do if a peer reviewer asks us to include or exclude particular respondents from the analysis?

#### **Questions?**

# Practical Issues Participant Recruitment Attention, Satisficing, and Noncompliance Use of Covariates

Effect Heterogeneity

#### 2 Handling "Broken" Experiments

#### 3 Research Ethics

#### 4 Conclusion

# History: Key Moments

- Tuskegee (1932-1972) and Guatemala (1946-1948) Studies
- 2 Nuremberg Code (1947)
- 3 Helsinki Declaration (1964)
- 4 U.S. 45 CFR 46 (1974) and "Common Rule" (1991)
- **5** The Belmont Report (1979)
- 6 EU Data Protection Directive (1995; 2012)

UK Data Protection Act (1998)

### Helsinki Declaration

- Adopted by the World Medical Association in 1964<sup>2</sup>
- Narrowly focused on medical research
- Expanded the Nuremberg Code
  - Relaxed consent requirements
  - Risks should not exceed benefits
  - Institutionalization of ethics oversight
- Do these rules apply to non-medical research?

#### <sup>2</sup>http://www.bmj.com/content/2/5402/177

### The Belmont Report

- Commissioned by the U.S. Government in 1979<sup>3</sup>
- Three overarching principles:
  - 1 Respect for persons
  - 2 Beneficence
  - 3 Justice
- Three policy implications:
  - Informed consent
  - Assessment of risks/benefits
  - Care for vulnerable populations

<sup>&</sup>lt;sup>3</sup>http://www.hhs.gov/ohrp/humansubjects/guidance/belmont.html

### Benefits and Harm

- What is a "benefit"?
- What is a "harm"?
- How do we balance the two?

### **Ethical Considerations**

- Most ethical issues are not unique to experimental social science
- Some especially important issues:
  - 1 Randomization
  - 2 Informed consent
  - 3 Privacy
  - 4 Deception
  - 5 Publication bias

### I. Randomization

#### Is it ethical to randomize?

### II. Informed Consent

- Persons must consent to being a research subject
- What this means in practice is complicated
  - What is consent?
  - What is "informed" consent?
  - What exactly do they have to consent to?
- Cross-national variations
  - Consent forms required in U.S.
  - Not required in UK

### III. Privacy

- Under EU Data Protection Directive (1995), data can be processed when:
  - Consent is given
  - Data are used for a "legitimate" purpose
  - Anonymous or confidential
- These rules have become more expansive under GDPR (in force as of 2018)
- Data cannot leave the EU except under conditions

### III. Privacy

- Experimental might be additionally sensitive
- Answers reflect "manipulated" attitudes, behaviors, perceptions, etc. that respondents may not have given in another setting

### **IV.** Deception

 Major distinction between psychology tradition and economics tradition<sup>4</sup>

- Purpose of the study
- Purpose of specific items or tasks
- Order or length of questionnaire
- Psychologists focus on *debriefing*
- Within economics, norms about acts of omission versus acts of commission
  - Omission: In a multi-round trust game, an additional round is added
  - Commission: Telling respondents it is a dictator game, but it is actually a trust game

<sup>&</sup>lt;sup>4</sup>Dickson, E. 2011. "Economics versus Psychology Experiments." *Cambridge Handbook of Experimental Political Science*.

### V. Publication Bias

- Publication bias not typically discussed as an ethical question
- If studies are meant to policy or practical implications, then we care about PATE or a set of CATEs, including whether their effects are positive, negative, or zero.
- Publication bias (toward "significant" results) invites wasting resources on treatments that actually don't work

#### Lots of Other Ethical Questions

- Funding
- 2 Independence and Politicization
- 3 Vulnerable populations (e.g. children, sick)
- 4 Incentives
- 5 Cross-national research
- 6 End uses/users of research
- 7 Others...

Research Ethics

Conclusion

### **Questions?**

### 1 Practical Issues

- Participant Recruitment
- Attention, Satisficing, and Noncompliance
- Use of Covariates
- Effect Heterogeneity
- 2 Handling "Broken" Experiments
- 3 Research Ethics
- 4 Conclusion

### Learning Outcomes

By the end of the week, you should be able to...

- 1 Explain how to analyze experiments quantitatively.
- 2 Explain how to design experiments that speak to relevant research questions and theories.
- 3 Evaluate the uses and limitations of several common survey experimental paradigms.
- 4 Identify practical issues that arise in the implementation of experiments and evaluate how to anticipate and respond to them.

### Wrap-up

- Thanks to all of you!
- Stay in touch (t.leeper@lse.ac.uk)
- Good luck with your research!

#### 5 Beyond One-Shot Designs

#### 6 Behavioral Outcomes

#### **Beyond One-shot Designs**

- Surveys can be used as a measurement instrument for a field treatment or a manipulation applied in a different survey panel wave
  - 1 Measure effect duration in two-wave panel
  - 2 Solicit pre-treatment outcome measures in a two-wave panel
  - 3 Measure effects of field treatment in post-test only design
  - Randomly encourage field treatment in pre-test and measure effects in post-test
- Problems? Compliance & nonresponse

#### I. Effect Duration

#### Use a two- (or more-) wave panel to measure duration of effects

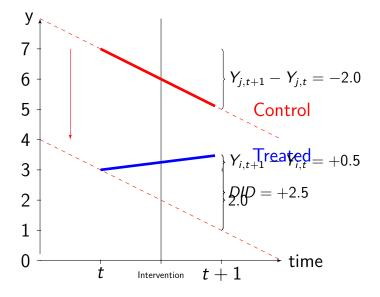
- T1: Treatment and outcome measurement
- T2+: Outcome measurement
- Two main concerns
  - Attrition
  - Panel conditioning

#### II. Within-Subjects Designs

- Estimate treatment effects as a difference-in-differences
- Instead of using the post-treatment mean-difference in Y to estimate the causal effect, use the difference in pre-post differences for the two groups:

$$(\hat{Y}_{0,t+1} - \hat{Y}_{0,t}) - (\hat{Y}_{j,t+1} - \hat{Y}_{j,t})$$

 Advantageous because variance for paired samples decreases as correlation between t<sub>0</sub> and t<sub>1</sub> observations increases



#### Threats to Validity

As soon as time comes into play, we have to worry about threats to validity.  $^{\rm 5}$ 

- 1 History (simultaneous cause)
- 2 Maturation (time trends)
- 3 Testing (observation changes respondents)
- 4 Instrumentation (changing operationalization)
- **5** Instability (measurement error)
- 6 Attrition

<sup>5</sup>Shadish, Cook, and Campbell (2002)

#### III. Randomized Field Treatment

#### Examples:

- Citizens randomly sent a letter by post encouraging them to reduce water usage
- 2 Different local media markets randomly assigned to receive different advertising
- Survey is used to measure outcomes, when treatment assignment is already known
- Issues
  - Nonresponse
  - Noncompliance

### Noncompliance

- Compliance is when individuals receive and accept the treatment to which they are assigned
- Noncompliance:

"when subjects who were assigned to receive the treatment go untreated or when subjects assigned to the control group are treated"  $^6\,$ 

- This causes problems for our analysis because factors other than randomization explain why individuals receive their treatment
- Lots of methods for dealing with this, but the consequence is generally reduced power

<sup>&</sup>lt;sup>6</sup>Gerber & Green. 2012. Field Experiments, p.132.

## Asymmetric Noncompliance

- Noncompliance *asymmetric* if only in one group
- We can ignore non-compliance and analyze the "intention to treat" effect, which will underestimate our effects because some people were not treated as assigned  $ITT = \overline{Y}_1 - \overline{Y}_0$
- We can use "instrumental variables" to estimate the "local average treatment effect" (LATE) for those that complied with treatment:

 $LATE = \frac{ITT}{PercentCompliant}$ 

 We can ignore randomization and analyze data "as-treated", but this makes our study no longer an experiment

### Local Average Treatment Effect

- IV estimate is *local* to the variation in *X* that is due to variation in *D*
- LATE is effect for those who comply
- Four subpopulations:
  - Compliers: X = 1 only if D = 1
  - Always-takers: X = 1 regardless of D
  - Never-takers: X = 0 regardless of D
  - Defiers: X = 1 only if D = 0
- Exclusion restriction! Monotonicity!

### **Two-Sided Noncompliance**

- Two-sided noncompliance is more complex analytically
- Stronger assumptions are required to analyze it and we won't discus them here
- Best to try to develop a better design to avoid this rather than try to deal with the complexities of analyzing a broken design

#### **IV. Treatment Encouragement**

#### Design:

- T1: Encourage treatment
- T2: Measure effects
- Examples:
  - 1 Albertson and Lawrence<sup>7</sup>
- Issues
  - Nonresponse
  - Noncompliance

<sup>&</sup>lt;sup>7</sup>Albertson & Lawrence. 2009. "After the Credits Roll." American Politics Research 37(2): 275–300. 10.1177/1532673X08328600.

#### **Treatment Noncompliance**

#### Several strategies

- "As treated" analysis
- "Intention to treat" analysis
- Estimate a LATE

### **Questions?**

### Heterogeneity due to Outcomes

This is expected!

- E.g., non-equivalent outcomes
- Reasonable to explore multiple outcomes
  - Multiple comparisons
  - Power considerations
  - Construct validity
- What outcomes you measure depend on your theory
- Lots of potential for behavioral measures!

### **Behavioural measures**

Some behaviours that can be directly measured through survey questionnaires.

Three broad categories:

- Behavioural measures that provide survey paradata
- 2 Behavioural measures that operationalize attitudes
- Behavioural measures that operationalize behaviours

### Behavioural Measures for Paradata

Why?

Respondents use of the survey tells us something meaningful about their behaviour

What?

- Nonresponse
- Response latencies
- Reading times
- Answer switching
- Eye tracking
- Mouse tracking
- Smartphone metadata

### Behavioural Measures for Attitudes

Why?

Attitudinal self-reports might be "cheap talk"

What?

- Implicit Association Test
- Incentivized Survey questions

# Behavioural Measures for Behaviour

Why?

 We want to observe or affect behaviour (e.g., in an experiment)

What?

- Directly measure or initiate a direct measure of a behaviour
- May be measured by something that occurs within the confines of the survey or something outside of the survey

### Example 1: Active Information Choice

- "Followed link" identification<sup>8</sup>
- Information boards<sup>9</sup>
- Video choice<sup>10</sup>
- Dynamic Process Tracing Environment <sup>11</sup>

<sup>&</sup>lt;sup>8</sup>Guess, AM. 2015. "Measure for Measure." Political Analysis 23: 59–75. doi:10.1093/pan/mpu010

<sup>&</sup>lt;sup>9</sup>Leeper, T.J. 2014. "The Informational Basis for Mass Polarization." *Public Opinion Quarterly* 78(1): 27–46. doi:10.1093/pog/nft045

<sup>&</sup>lt;sup>10</sup>Arceneaux, K & Johnson, M. 2012. Changing Minds or Changing Channels. Chicago: The University of Chicago Press.

<sup>&</sup>lt;sup>11</sup>https://dpte.polisci.uiowa.edu/dpte/

Remember, please check ALL rows containing any links shown in PURPLE. Leave all other rows unchecked.

- LINK LINK
- LINK LINK
- LINK LINK
- LINK LINK
- LINK LINK LINK
- LINK
- LINK LINK LINK
- LINK
- LINK
- LINK LINK

#### Example 1: Active Information Choice

- "Followed link" identification<sup>8</sup>
- Information boards<sup>9</sup>
- Video choice<sup>10</sup>
- Dynamic Process Tracing Environment <sup>11</sup>

<sup>&</sup>lt;sup>8</sup>Guess, AM. 2015. "Measure for Measure." Political Analysis 23: 59–75. doi:10.1093/pan/mpu010

<sup>&</sup>lt;sup>9</sup>Leeper, T.J. 2014. "The Informational Basis for Mass Polarization." *Public Opinion Quarterly* 78(1): 27–46. doi:10.1093/pog/nft045

<sup>&</sup>lt;sup>10</sup>Arceneaux, K & Johnson, M. 2012. Changing Minds or Changing Channels. Chicago: The University of Chicago Press.

<sup>&</sup>lt;sup>11</sup>https://dpte.polisci.uiowa.edu/dpte/

Reports From the Hive, Where the Swarm Concurs	Doctors Can Work Together to Improve Patient Health, But Need Appropriate Incentives	SEC Vote Requires Business Filings to Add Environmental Risks to Bottom Line	Wellness, Rather Than Illness, Is Focus Under Outcome- Accountable Care
Pay for Performance Improves Quality of Health Care Through Collaborative Medicine	Patients Better Served When Providers Paid for Health Outcomes	Anatomy of a Tear- Jerker	Gender Differences in Education Need Innovative Solution
Why are 3-D Movies so Bad?	Improving America's Health Requires Provider Incentives, Not 'Fee-for- Service'	Spammers Use the Human Touch to Avoid CAPTCHA	Heart Attack While Dining at Heart Attack Grill in Las Vegas
Physicians Group Says Quality Will Improve Under Outcome-based Payments	When Paid for Outcomes, Doctors Have Little Reason to Treat Highest Risk Patients	USDA Raises Com Export Outlook	Out of the O.R., T.R. Knight Back Onto the Stage
Council Is Set to Consider Increases in Hotel and Property Taxes	A Bowl of Chili with Bragging Rights	Will a Standardized System for Verifying Web Identity Ever Catch On?	Paying Doctors Based on Outcomes Will Lead to Rationing

#### Example 1: Active Information Choice

- "Followed link" identification<sup>8</sup>
- Information boards<sup>9</sup>
- Video choice<sup>10</sup>
- Dynamic Process Tracing Environment <sup>11</sup>

<sup>&</sup>lt;sup>8</sup>Guess, AM. 2015. "Measure for Measure." Political Analysis 23: 59–75. doi:10.1093/pan/mpu010

<sup>&</sup>lt;sup>9</sup>Leeper, T.J. 2014. "The Informational Basis for Mass Polarization." *Public Opinion Quarterly* 78(1): 27–46. doi:10.1093/pog/nft045

<sup>&</sup>lt;sup>10</sup>Arceneaux, K & Johnson, M. 2012. Changing Minds or Changing Channels. Chicago: The University of Chicago Press.

<sup>&</sup>lt;sup>11</sup>https://dpte.polisci.uiowa.edu/dpte/

Andy Fischer's Political Experience	
DELEGATE COUNT, END OF FEBRUARY Republican Primary	
Sam Green's Mother provides a Childhood Anecdote	
Dana Turner's Picture	
Terry Davis's Current Job Performance	
Taylor Harris's Age	



Sub-stage:	e-Election <sub>PE-2</sub>	Time Remaining: 0:0 0:0
	Question 1	of 1
	Primary elections require voters to choose the party they want to vote in. Before we be the Iowa primary, please choose either the the Republican or Democrat Primary. You we see candidates for both parties but will be only able to vote in the party you choose.	egin vill
	O Republican	
	O Democrat	
	Select an answer, then click the End button to end the questionnaire.	
		End

# Example 2: Sign-up/Enrolment

An extension of information choice behaviour would be explicit engagement in other kinds of (small) behaviours, such as:

- Entering an email address to receive information or join a mailing list <sup>12</sup> <sup>13</sup>
- Signing up for an appointment or further interaction

<sup>&</sup>lt;sup>12</sup>Leeper, TJ. 2017. "How Does Treatment Self-Selection Affect Inferences About Political Communication?" Journal of Experimental Political Science: In press.

<sup>&</sup>lt;sup>13</sup>Bolsen, Druckman, & Cook. 2014. "Communication and Collective Actions." Journal of Experimental Political Science 1(1): 24–38. doi:10.1017/xps.2014.2

## Example 3: Incentivised Survey Questions

Definitions:

- A survey question is just a self-report
- An *incentivized* survey question attached financial gains or losses to the answer options

Paradigm could be applied to any measure of behavioural intentions to avoid cheap talk.

	selection with an 24 m t		,	
				Your Selection
Gamble	Event	Payoff	Probabilities	
1	A	\$10	50%	
	В	\$10	50%	
2	A	\$18	50%	
	В	\$6	50%	
3	A	\$26	50%	
	В	\$2	50%	
4	A	\$34	50%	
	В	-\$2	50%	
5	A	\$42	50%	
	В	-\$6	50%	

Mark your gamble selection with an X in the last column across from	your preferred gamble.
---	------------------------

Eckel & Grossman. 2008 "Forecasting risk attitudes." Journal of Economic Behavior & Organization 68(1): 1–17. doi:10.1016/j.jebo.2008.04.006

## Example 3: Incentivised Survey Questions

Definitions:

- A survey question is just a self-report
- An *incentivized* survey question attached financial gains or losses to the answer options

Paradigm could be applied to any measure of behavioural intentions to avoid cheap talk.

### Example 4: Purchasing Decisions

Common ways to study purchasing behaviour include:

- Direct attitudinal questions
- Retrospective and prospective self-reports
- Conjoint experiments

Another way is embedding a purchase in a survey.<sup>14</sup>

<sup>&</sup>lt;sup>14</sup>Bolsen, T. 2011. "A Lightbulb Goes On." Political Behavior 35(1): 1–20. 10.1007/s11109-011-9186-5



Source: Wikimedia Commons (Sun Ladder, KMJ)

### Example 5: Donations

- Miller and Krosnick<sup>15</sup> asked for charitable donations via cheque directly as part of a paper-and-pencil survey
- Klar and Piston<sup>16</sup> offered respondents a survey incentive up-front for participation and then later offered them a chance to donate (a portion of payment) to a charity

 $<sup>^{15}\</sup>mbox{Miller},$  Krosnick, & Lowe. N.d. "The Impact of Policy Change Threat on Financial Contributions to Interest Groups." Working paper.

<sup>&</sup>lt;sup>16</sup>Klar & Piston. 2015. "The influence of competing organisational appeals on individual donations." Journal of Public Policy 35(2): 171–91. doi:10.1017/S0143814X15000203

## Example 6: Web Tracking Data

- Active installation of a tracking app, such as YouGov Pulse<sup>17 18</sup>
- Post-hoc collection of web history files using something like Web Historian <sup>19</sup>

<sup>&</sup>lt;sup>17</sup>https://yougov.co.uk/find-solutions/profiles/pulse/

<sup>&</sup>lt;sup>18</sup>Guess, AM. N.d. "Media Choice and Moderation." Working paper, https://dl.dropboxusercontent.com/u/663930/GuessJMP.pdf.

<sup>&</sup>lt;sup>19</sup>http://www.webhistorian.org/

# **Other Possibilities**

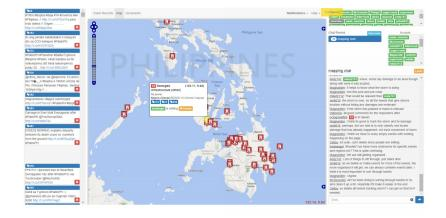
#### Coordination tasks

- Synchronous group tasks<sup>20</sup>
- Game play
- Simulations

 Offering incentives to perform future behaviour (tracked elsewhere)

- OAuth/API integrations w/ other platforms
  - Merging website usage data w/ survey data
  - Treating website sign-up or usage as behavioural outcomes
  - Linking with smartphone metadata

<sup>&</sup>lt;sup>20</sup>Mao, Mason, Suri, Watts. 2016. "An Experimental Study of Team Size and Performance on a Complex Task." PLoS ONE 11(4): e0153048. doi:10.1371/journal.pone.0153048



# **Other Possibilities**

#### Coordination tasks

- Synchronous group tasks<sup>20</sup>
- Game play
- Simulations

 Offering incentives to perform future behaviour (tracked elsewhere)

- OAuth/API integrations w/ other platforms
  - Merging website usage data w/ survey data
  - Treating website sign-up or usage as behavioural outcomes
  - Linking with smartphone metadata

<sup>&</sup>lt;sup>20</sup>Mao, Mason, Suri, Watts. 2016. "An Experimental Study of Team Size and Performance on a Complex Task." PLoS ONE 11(4): e0153048. doi:10.1371/journal.pone.0153048

More Designs

Behavioral Outcomes

# Some principles for survey measures of behaviour

- Know why you are collecting a behavioural measure!
- Know whether you are studying a past, present, or future behaviour.
- Be creative! Recognise possibilities and limitations of any given survey mode.
- <sup>4</sup> Validate, validate, validate!

Behavioral Outcomes

# Activity!

With a partner, brainstorm how one or more these behavioural measures might be applied to a survey experiment (either as outcome, treatment, covariate, or behavioural check) relevant to your own work or your organisation.